

THE LATEST IN BATHROOM INSPIRATION

Cover Feature: GROHE AQUASYMPHONY





....

10100

6

BATHWARE

ROBERTSON.CO.NZ



With the demanding social lives of the offiice's occupants in mind, it was deemed altogether necessary that both a shower and a large bathroom area be included, where the staff could prep and prime before attending events. Aiming for a sleek and minimal aesthetic, the walls were lined in bevelled mirrors, while the bathroomware, sourced from Robertson, included an Origins brushed nickel basin mixer over a marble basin from Artedomus. While seamlessly integrated in-wall toilet cisterns with brushed nickel wall plates completed the refiined fiinish.

Denizen HQ

PHOTOGRAPHY - SIMON WILSON

Finding the perfect premises in which to house a business can be a long and arduous task. But when Denizen's Editor-in-Chief Claire Sullivan-Kraus laid eyes on an unassuming warehouse in Auckland's Victoria Precinct, she knew she had found something special. With its discrete ivy-covered street frontage, soaring ceilings, and spacious upper and lower levels, Sullivan-Kraus recognised immense potential. Deciding to house the publishing operations of Denizen in the building's mezzanine flloor, the large cavernous downstairs area would be converted into a social hub for hosting and entertaining clients, conducting photo shoots and facilitating inter-offiice conviviality in the form of shared staff lunches and Friday afternoon cocktails.


Having published and edited design magazines for more than a decade, Sullivan-Kraus knew that the outcome of this conversion needed to unequivocally reflect the ethos of the Denizen brand. Working with Hare Interiors, a flloor plan and concept was developed to create an impactful space that presented two major points of visual interest.

A long standing passion for the industrial look of Crittal window frames led to the decision to create a steel framed glass boardroom that would become the office's epicentre, and play host to client presentations and meetings. With a desire to keep the space relatively informal, textured wallpaper and artworks were used to imbue the room with an inviting warmth.

The boardroom's built-in cabinetry, housing an eclectic collection of tchotchkes and books, also helped to curate a more relaxed atmosphere, with the fiinal result offering a distinct departure from the traditionally stark, commercial boardroom.

The second focal point came in the form of the fiivemetre-long kitchen island, fashioned from veined grey marble. The majority of the kitchen's functional elements are housed behind large, bi-folding doors allowing for a swift transformation to hide any unsightly mess, should an unannounced visitor arrive.

Cementing the project's underlying objective of creating an offiice that reflects the Denizen brand, the practical spaces, refiined aesthetic, inherent functionality and purpose wrapped tidily in a glossy facade have resulted in the ideal space to call home.





VADO ORIGINS WALL MOUNTED BASIN MIXER

BRUSHED NICKEL: VORI-109S.BRN



ELEMENTI UNO SHOWER MIXER BRUSHED NICKEL: 42970.04 PARISI ELLISSE MKII BTW TOILET PAN WHITE: PN610 ARTCERAM SCALINO WASHBASIN ARABICA: 27411.ARA





ELEMENTS WALL OUTLET BRUSHED NICKEL: VELE-OUTLET.BRN





OLI SLIM DUAL FLUSH PUSH PLATE INOX: OL057141





VADO SHAMA ROBE HOOK BRUSHED NICKEL: VSHA-186.BRN VADO SHAMA TOILET ROLL HOLDER

BRUSHED NICKEL: VSHA-180.BRN





Imagine you could start each and every day with an excursion into paradise. AquaSymphony by GROHE lets you escape for a moment and step into another world: a world where the interplay of water exhilarates and renews you, bathing you in softly coloured light and soothing you with relaxing sounds. Become part of a composition that inspires all the senses - the symphony of showering.

AquaSymphony orchestrates water. As delicate as a sea mist. As invigorating as a waterfall. Yours to enjoy in a hundred different ways. Compose and conduct your own water music. The intelligent SmartControl system lets you select and adjust a different shower experience for every day.



PURE SPRAY

The name alone says it all. A soft stream of pure water that falls straight from the centre of the showerhead like a fresh mountain spring.

RAIN SPRAYS

The new enhanced Rain spray delivers larger and softer droplets for a luxurious impression of a waterfall. shower feel. Also allows for individual control for his/her showering.

WATERFALL XL SPRAYS

An extra wide water outlet recreates the exhilarating

AQUACURTAIN

A fascinating play of water that surrounds you with a delicate beaded curtain of water droplets

DRIZZLE SPRAYS

The Drizzle sprays breathe a fresh, light mist over the skin, cooling and reviving.

BOKOMA SPRAYS

Eight dynamic, pulsating spray nozzles deliver the sensation of a stimulating massage.

Pure Freude an Wasser





MORE THAN MEETS THE EYE GROHE SMARTCONTROL CONCEALED

INTELLIGENTLY DESIGNED INTUITIVELY CONTROLLED

Space – we'd all like to have more of it, especially in the shower area, where it is often in short supply. **S**o when you have the luxury of planning your shower from scratch, then **GROHE S**mart**C**ontrol

ROUND OR SQUARE?

GROHE SmartControl Concealed comes in two different forms – round and square.



SLIM IS THE NEW BEAUTIFUL

43MM TOTAL OUTREACH Whatever the installation depth of the rough-in, the total height

Concealed is a wonderful option.

The intelligence of **GROHE S**martControl lets you rediscover the element of water: you can surround yourself with fat, lazy droplets like a summer rain or lend form to the water to massage and soothe away the day. Turn the volume all the way up for a deluge or down to deliver a fine spray. Or choose the right degree of warmth for every water drop. All at the touch of your fiinger.

GROHE SmartControl Concealed also offers a number of design variants. **A** wide selection of suitable trim sets – available in both round and square forms - and showers ensures that the style chosen for the bathroom extends seamlessly into the shower area. It also offers additional benefiits of a practical kind: cleaning becomes faster and more convenient, thanks to the fllat, streamlined design.





 VISIT OUR
 Experience a working display of the GROHE AquaSymphony,

 SmartControl and Sensia Arena at the NEW Kitchen Things

 LIVE DISPLAY



of the trim never exceeds **43**mm. The **GROHE S**mart**C**ontrol **C**oncealed combines spacesaving convenience in the shower and slim good looks.

THINNER WALL PLATES

With a depth of only 10mm, its super slim design makes the **GROHE S**mart**C**ontrol **C**oncealed wall plate both elegant and space saving.

HIDDEN SEALING SYSTEM

The **GROHE S**mart**C**ontrol **C**oncealed has an integrated sealing system, completely eliminating water behind the wall.





DESIGN **THAT CARES**

Good design should be instinctive to use, with form and function marrying perfectly to create objects that make you feel instantly at home. Our design for the new **GROHE S**ensia Arena is pure and fuss-free. We've designed it with clean lines that leave dirt nowhere to hide, its smooth shape a model of discreet elegance. It includes details that will give you a subtle sense of comfort, from the nightlight that guides you through the bathroom after dark to the automatic open and close feature of the lid, each one carefully thought out to make you feel looked after and secure. For its sleek silhouette to its technologically advanced fiinish we believe that with the Sensia Arena we've set the benchmark for the future of personalized, clean comfort.

Michael Seum, GROHE Design

INNOVATIVE DEVELOPMENTS FOR ULTIMATE TOILET HYGIENE



GROHE HYGIENECLEAN

Combining our leading-edge antistick coating AquaCeramic and the HyperClean glaze that prevents the growth of 99.9 % of germs ensuring your ceramic will stay clean for 100 years.



AQUACERAMIC

Creates a smooth hydrophilic layer on the ceramic surface that dirt and limescale can't stick to. Makes your toilet 100 years clean!



RIMLESS TOILET BOWL

The rimless toilet bowl allows easier cleaning. No dirt collects on the rim, and the interior of the bowl is clean and bright.



AUTOMATIC CLEANING

Spray arm heads are cleaned before and after each use.



HYPERCLEAN

This exceptionally smooth and hardwearing glaze uses silver ions to prevent 99.9 % of bacteria an extra-powerful fllush, growth, keeping your ceramic sparkling clean and germ-free.



ANTI-BACTERIAL SPRAY NOZZLE

Made from 99.9 % anti bacterial material, certifiied by the **SIAA**, the spray nozzle stays germ-free at all times.



GROHE POWERFLUSH

Strong vortex action creates a high-suction force for thoroughly cleaning all corners of the toilet bowl.



ANTI-BACTERIAL

NOZZLE GUARD

The spray arms are protected behind a removable 99.9 % anti-bacterial nozzle guard for total hygiene.



TRIPLE VORTEX

Three water outlets create a powerful vortex effect with each fllush, covering and cleaning every corner of the bowl for ultimate hygiene.



EXCHANGEABLE SPRAY HEAD

The spray arm can be easily replaced.





THE MOST AWARDED GROHE PRODUCT WITH 14 INTERNATIONAL DESIGN AWARDS







INTELLIGENT CARE INTRODUCING THE NEW CLEAN: GROHE SENSIA ARENA







ELEMENTI WIN!


Go in the draw to WIN one of our new UNO kitchen mixers!

Simply email marketing@robertson.co.nz and tell us what your favourite UNO kitchen mixer is and what fiinish you prefer.

Entries close 31/10/2018 T&C apply.



How well do you know our tapware. Have a go at matching the names with the silhouettes below.



elementi ION

AMERICAN STANDARD

.....

.

......

vado NOTION

AMERICAN STANDARD

AMERICAN STANDARD

AMERICAN STANDARD

aquaeco IX304

elementi UNO

VICTORIANA

AMERICAN STANDARD



AUCKLAND

ROBERTSON 25 Vestey Drive, Mt Wellington Ph: (09) 573 0490

Open Monday to Friday 8.30am - 5pm Saturday 9am - 1pm Closed Sunday



26 Morrow Street, Newmarket Ph: (09) 522 8375 Open 7 days 10am - 6pm



WELLINGTON

ROBERTSON 23 Marion St, Te Aro Ph: (04) 595 1165

Open Monday to Friday 8.30am - 5pm Closed Saturday and Sunday

For a bathware consultation please make an appointment by emailing sales@robertson.co.nz



CHRISTCHURCH

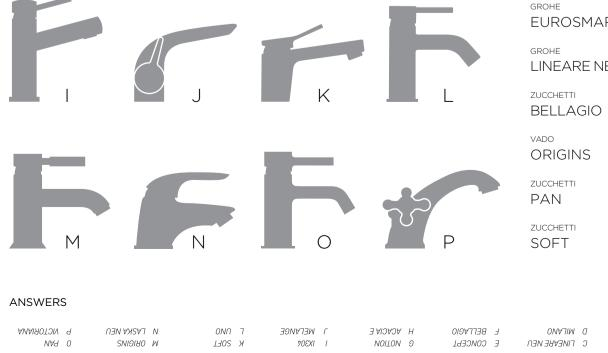
HOME IDEAS

37 Mandeville Street Riccarton Ph: (03) 348 2863

Open Monday to Friday 9am - 5pm Saturday 10am - 4pm Sunday 11am - 4pm

Request our latest brochures...

Our latest IDEAS brochure is a treasure trove of innovative product and great



EUROSMART GROHE LINEARE NEW ZUCCHETTI BELLAGIO VADO ORIGINS ZUCCHETTI PAN ZUCCHETTI SOFT

TAAMROAUA 8

N0I ∀

design, while our GROHE brochure features the fiinest tapware from the masters of design and technology. Request your FREE copy now!

sales@robertson.co.nz



BATHWARE

 PH:
 +64 9 573 0490

 FAX:
 +64 9 573 0495

 EMAIL:
 sales@robertson.co.nz

ROBERTSON.CO.NZ